**Traded Volume and OTC** 



### ISX Trading Indices of Thursday 7/11/2024

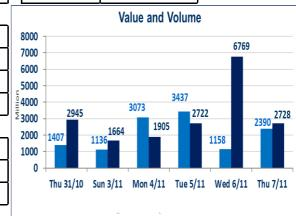
·	
ISX Index 60	1,055.60
Previous ISX Index60	1,053.81
Change %	0.17
Change	1.79

2,390,796,101

Listed Companies	104	ОТС	6
<b>Traded Listed Companies</b>	49	ОТС	1
AGM Companies	4		
Suspended Companies			7

2,728,253,362					
1,144.33					
1,145.71					
-0.12					
-1.38					

Non Traded listed	43	ОТС	4
<b>Higher Companies</b>	13		
<b>Lower Companies</b>			12



848





**Traders** 

For special orders

Al-Eqtisad Al-Hur Brokerage Firm executed an intended reciprocal order on the shares of Al-Mashriq Al-Arabi Islamic Bank, with a number of (1,399,950,000) shares, worth (1,315,953,000) dinars, during the additional session time (after 1 p.m.) in accordance with the procedures for executing large transactions.



### ISX top ganing and losing companies

#### Thursday 7/11/2024

## Gainers

Company Name	Closing Price	Change (%)	Traded Volume
<b>Babil Animal&amp;vegetable Product</b>	4.550	14.90	10,000
Middle East Bank	0.080	14.29	1,790,000
Al-Kindi of Veterinary Vaccines	3.740	8.09	6,337,710
National Chemical &Plastic Indu	2.340	4.93	1,075,938
<b>Electronic Industries</b>	1.770	4.73	11,028,525

	Losers		
Company Name	Closing Price	Change (%)	Traded Volume
Mosul Bank For Investment	0.160	-5.88	128,214,761
Kharkh Tour Amuzement City	4.600	-4.17	97,000
Baghdad Hotel	12.500	-3.85	7,985,000
Mamoura Realestate	5.800	-3.33	100,000
Al-Mosul for funfairs	8.800	-2.22	18,000

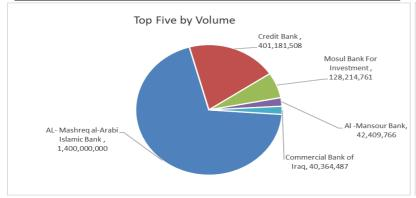
### The most active companies in term of traded volume and value

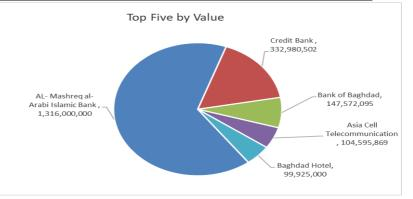
#### **Traded Volume**

Company Name	Closing Price	Change (%)	Traded Volume		
AL- Mashreq al-Arabi Islamic Bar	0.940	-	1,400,000,000		
Credit Bank	0.830	0.00	401,181,508		
Mosul Bank For Investment	0.160	-5.88	128,214,761		
Al -Mansour Bank	1.900	0.00	42,409,766		
Commercial Bank of Iraq	0.890	0.00	40,364,487		

#### **Traded Value**

Company Name	Closing	Change	Traded Value
Company Name	Price	(%)	Traded value
AL- Mashreq al-Arabi Islamic Ba	0.940	ı	1,316,000,000
Credit Bank	0.830	0.00	332,980,502
Bank of Baghdad	4.300	0.70	147,572,095
Asia Cell Telecommunication	11.900	-0.67	104,595,869
Baghdad Hotel	12.500	-3.85	99,925,000





## Regular Market Bulletin No (206)

43	- N
	-
-	

Commercial Bank   First   Scot   0.899   0.899   0.890   0.890   0.890   0.890   0.890   0.890   0.890   0.890   0.890   0.890   0.890   0.890   0.890   0.890   0.890   0.890   0.890   0.900   0.9	Regular Warket Dulletin NO (200)												
Section	Company Name	Code							closing			Traded Volume	Traded Value
sabur International Bank   BASH   0.300   0.300   0.300   0.300   0.300   0.300   0.00   1   1,000,000   300,000   300,000   3300,00				р	р	•	•		price	(/-/			
Sank of Baghdad  Bank of Iraq  Bank BeFi  La709 0.270 0.270 0.270 0.270 0.270 0.270 0.270 0.270 0.23  Bank of Iraq  Bank BeFi  La709 0.270 0.270 0.270 0.270 0.270 0.270 0.20  Bank BeFi  La709 0.270 0.270 0.270 0.270 0.270 0.20  Bank BeFi  La709 0.270 0.270 0.270 0.270 0.270 0.20  Bank BeFi  La709 0.290 0.29		,							,				
Commercial Bank   BET   0.270   0.890   0.270   0.270   0.270   0.000   1   52,0000   140,400													
Second   S	Bank of Baghdad												
Sulf Commercial Bank   GUC   0.310   0.310   0.310   0.310   0.310   0.310   0.310   0.00   0.00   0.2   1,985,160   615,400													
Investment Bank of Iraq   BiBl   0.290   0.290   0.290   0.290   0.290   0.290   0.290   0.00   3   2.015,726   584,561   7,793,577   (ididle fast Bank   BiME   0.580   0.580   0.080   0.080   0.080   0.070   0.080   0.070   14.29   2   1,790,000   143,200   (ididle fast Bank   0.990   0.990   0.990   0.990   0.990   0.990   0.900	Economy Bank												
raqi islamic Bank   BIIB   1.530   1.530   1.530   1.530   1.530   1.530   1.530   1.530   0.00   5   5,093,841   7,793,577   Indidde East Bank   BIIM   0.080   0.080   0.080   0.090													
Middle East Bank	Investment Bank of Iraq												
Curdistan International Bank BKU   0.900   0	Iraqi Islamic Bank										5	5,093,841	7,793,577
Mosul Bank For Investment   BMFI   0.170	Middle East Bank										2		
M. Mansour Bank   BMMS   1.910   1.910   1.900   1.900   1.900   1.900   1.900   0.00   44   42,409,766   80,678,294   Mattoinal Bank of Iraq   BNOI   3.400													
National Bank of Iraq   SNOI   3.400   3.401   3.401   3.70, 323   281,044,170   371,550,038   371,550,038   371,550,038   371,550,038   371,550,038   3.400   3.400   3.400   3.400   3.400   3.400   3.400   3.400   3.400   3.400   3.400   3.400   3.400   3.400   3.400   3.400,556   3.400   3		<b>BMFI</b>			0.160	0.160	0.170						
Telecommunication   Table   11.890   11.980   11.980   11.980   12.000   11.980   10.980	Al -Mansour Bank												
Telecommunication   Tele	National Bank of Iraq	<b>BNOI</b>	3.400	3.400	3.360	3.370	3.420	3.400	3.400	0.00	55	22,853,130	77,093,257
Name	Total Of Banks Sector										233	281,044,170	371,550,038
Insurance   Insu													
Insurance   Insu			11.980	11.980	11.800	11.890	12.000	11.900	11.980	-0.67			104,595,869
Al-Amen for Insurance NAME 0.810 0.840 0.810 0.820 0.810 0.840 0.810 3.70 3.50 3.50 3,000 3,000 3,000,000 3,000,000 3,000,000	<b>Total Of Telecommunication</b>	1									30	8,797,213	104,595,869
Sulf Insurance													
Services Sector   Services S	Al-Ameen for Insurance					0.820	0.810			3.70		4,500,000	3,700,000
Services Sector	Gulf Insurance	NGIR	0.380	0.380	0.370	0.370	0.370	0.370	0.370	0.00	10	2,344,000	870,720
Naghdad - Iraq Transportatio   SBPT   60.500   60.500   59.500   59.940   60.250   60.000   60.650   1.070   7.000   186,000.000   11,148,000.000   14,647   North Tour Amuzement Cit   SKTA   4.500   4.500   4.590   4.590   4.540   4.600   4.800   -4.170   7.000   97,000.000   445,473.800   445	<b>Total Of Insurance Sector</b>										45	6,844,000	4,570,720
Kharkh Tour Amuzement Cit SKTA         4.500         4.500         4.500         4.500         4.500         4.500         4.500         4.500         4.500         4.500         4.500         4.500         4.500         4.500         4.500         4.500         4.500         4.500         5.800         5.800         5.800         5.800         5.800         5.800         6.000         5.800         6.000         -3.330         1.000         100,000.000         580,000.000           Mamoura Realestate         SMIC         0.740         0.740         0.740         0.740         0.740         0.730         0.730         1.370         10.000         287,538.000         212,778.120           Oral Of Services Sector              1.000         2.400         2.000         2.200         2.400         2.200						S	ervices Se	ctor					
Kharkh Tour Amuzement Cit SKTA         4.500         4.500         4.500         4.500         4.500         4.500         4.500         4.500         4.500         4.500         4.500         4.500         4.500         4.500         4.500         4.500         4.500         4.500         5.800         5.800         5.800         5.800         5.800         5.800         6.000         -3.330         1.000         10,000.000         580,000.000           NI-Nukhba for construction         SNUC         0.740         0.740         0.740         0.740         0.740         0.730         1.370         10.000         287,538.000         212,778.120           Oral Of Services Sector              1.000         2.730         2.778         2.740         2.778         2.740         2.778         2.740         2.778         2.740         2.778         2.740         2.778         2.740         2.778         2.740         2.779         2.740         2.779         2.7400         2.779         2.7400         2.770         2.390         2.400         2.400         0.00         2         35,000         38,770         37,000         38,770         1.782,000         4.972,000         4.972,0	<b>Baghdad -Iraq Transportatio</b>	SBPT	60.500	60.500	59.500	59.940	60.250	60.000	60.650	-1.070	7.000	186,000.000	11,148,000.000
Mamoura Realestate   SMRI   5.800   5.800   5.800   5.800   6.000   5.800   6.000   3.330   1.000   100,000.000   580,000.000   101,000.000   580,000.000   101,000			4.500	4.600	4.500	4.590	4.540	4.600	4.800	-4.170	7.000	97,000.000	445,473.800
Nukhba for construction   SNUC   0.740   0.740   0.740   0.740   0.730   0.740   0.730   0.730   1.370   10.000   287,538.000   212,778.120	Al-Mosul for funfairs	SMOF	9.000	9.000	8.800	8.920	9.000	8.800	9.000	-2.220	4.000	18,000.000	160,600.000
Number   N	Mamoura Realestate	SMRI	5.800	5.800	5.800	5.800	6.000	5.800	6.000	-3.330	1.000	100,000.000	580,000.000
Industry Sector   Industry S	Al-Nukhba for construction	SNUC	0.740	0.740	0.740	0.740	0.730	0.740	0.730	1.370	10.000	287,538.000	212,778.120
Saghdad Soft Drinks   BSD   4.120   4.130   4.120   4.130   4.140   4.130   4.120   0.24   29   10,652,013   43,987,124	<b>Total Of Services Sector</b>		-	-	-	•	•	•	•		29	688,538	12,546,852
raqi Carton Manufacturies   IICM   2.370   2.400   2.370   2.390   2.400   2.400   2.400   0.00   2   35,000   83,700   raqi Date Processing and MilDP   4.500   4.500   4.500   4.500   4.590   4.500   4.590   1.96   12   1,782,000   8,019,000   MKindi of Veterinary Vaccir IKLV   3.500   3.850   3.500   3.640   3.410   3.740   3.460   8.09   28   6,337,710   23,060,300   MMansour Pharmaceutical IMAP   2.600   2.620   2.590   2.600   2.580   2.600   2.600   0.00   26   8,111,646   21,105,456   Modern Sewing   IMOS   8.500   8.500   8.500   8.500   8.500   8.500   8.500   8.500   8.500   8.500   8.500   8.500   8.500   8.500   8.500   8.500   8.500   8.500   8.500   3.700   3.550   4.23   6   600,000   2,195,000   6010   6010   6010   6010   6010   6010   6010   6000   6.200   6.200   6.240,000   6						li	ndustry Se	ctor				<u> </u>	
Processing and Mail   IDP   4.500   4.500   4.500   4.500   4.500   4.590	Baghdad Soft Drinks	IBSD	4.120	4.130	4.120	4.130	4.140	4.130	4.120	0.24	29	10,652,013	43,987,124
Al-Kindi of Veterinary Vaccir   KLV   3.500   3.850   3.500   3.640   3.410   3.740   3.460   8.09   28   6,337,710   23,060,300   Al-Mansour Pharmaceutical   IMAP   2.600   2.620   2.590   2.600   2.580   2.600   2.600   0.00   26   8,111,646   21,105,456   Modern Sewing   IMOS   8.500   8.500   8.500   8.500   8.500   8.500   8.500   8.500   Ready Made Clothes   IRMC   3.600   3.700   3.600   3.660   3.530   3.700   3.550   4.23   6   600,000   2,195,000   Total Of Industry Sector   109   33,672,217   150,758,288    Hotels Sector   109   33,672,217   150,758,288    Baghdad Hotel   HBAG   13.000   12.500   12.500   12.500   12.500   13.000   -3.85   4   7,985,000   99,925,000   Rabylon Hotel   HBAY   101.000   101.0	Iraqi Carton Manufacturies	IICM	2.370	2.400	2.370	2.390	2.400	2.400	2.400	0.00	2	35,000	83,700
Al-Kindi of Veterinary Vaccir   KLV   3.500   3.850   3.500   3.640   3.410   3.740   3.460   8.09   28   6,337,710   23,060,300   Al-Mansour Pharmaceutical   IMAP   2.600   2.620   2.590   2.600   2.580   2.600   2.600   0.00   26   8,111,646   21,105,456   Modern Sewing   IMOS   8.500   8.500   8.500   8.500   8.500   8.500   8.500   8.500   Ready Made Clothes   IRMC   3.600   3.700   3.600   3.660   3.530   3.700   3.550   4.23   6   600,000   2,195,000   Total Of Industry Sector   109   33,672,217   150,758,288    Hotels Sector   109   33,672,217   150,758,288    Baghdad Hotel   HBAG   13.000   12.500   12.500   12.500   12.500   13.000   -3.85   4   7,985,000   99,925,000   Rabylon Hotel   HBAY   101.000   101.0	Iraqi Date Processing and M	IIDP	4.500	4.500	4.500	4.500	4.590	4.500	4.590	-1.96	12	1,782,000	8,019,000
Al-Mansour Pharmaceutical IMAP   2.600   2.620   2.590   2.600   2.580   2.600   2.600   0.00   26   8,111,646   21,105,456   Modern Sewing   IMOS   8.500   8.500   8.500   8.500   8.500   8.500   8.500   8.500   8.500   3.600   3.700   3.550   4.23   6   600,000   2,195,000   Total Of Industry Sector   109   33,672,217   150,758,288    Hotels Sector   109   33,672,217   150,758,288    Al-Mansour Hotel   HISH   10.600   10.500   101.000   101.000   101.000   101.000   10.000   10.000   1    Al-Mansour Hotel   HIMAN   41.000   41.000   41.000   41.000   41.000   41.000   41.000   10.000   1    Al-Mansour Hotel   HIMAN   41.000   41.000   41.000   41.000   41.000   41.000   41.000   2    Al-Malyia agricultures Sector   82   16,945,198   196,923,809    Al-Ahlyia agricultural product AAHP   1.020   1.020   1.020   1.020   1.030   1.020   1.030   -0.97   1   15,000   15,300    Al-Ahlyia agricultural product AAHP   1.020   1.020   1.020   1.030   1.020   1.030   -0.97   1   15,000   45,500    Al-Ahlyia agricultural product Marketing Me AIPM   6.100   6.000   6.010   6.000   6			3.500	3.850	3.500	3.640	3.410	3.740	3.460	8.09	28		23,060,300
Modern Sewing   IMOS   8.500   8.500   8.500   8.500   8.500   8.600   8.500   8.600   -1.16   6   6,153,848   52,307,708     Ready Made Clothes   IRMC   3.600   3.700   3.600   3.660   3.530   3.700   3.550   4.23   6   600,000   2,195,000     Total Of Industry Sector			2.600	2.620	2.590	2.600	2.580	2.600	2.600	0.00	26		
Hotels Sector   Hotel   Hotels   Hotels   Hotel   Hotels	Modern Sewing	IMOS	8.500	8.500	8.500	8.500	8.600	8.500	8.600	-1.16	6	6,153,848	52,307,708
Hotels Sector   Hotel   Hotels   Hotels   Hotel   Hotels	Ready Made Clothes	IRMC	3.600	3.700	3.600	3.660	3.530	3.700	3.550	4.23	6	600,000	2,195,000
Hotels Sector	Total Of Industry Sector		-	-	-	•	•	•	•		109		150,758,288
Sabylon Hotel HBAY 101.000 101.000 101.000 102.000 101.000 101.000 0.00 1 1,292 130,49													
Shtar Hotel HISH 10.600 10.750 10.580 10.660 10.600 10.580 10.620 -0.38 74 8,308,906 88,578,317  Al-Mansour Hotel HMAN 41.000 41.000 41.000 41.000 41.000 41.000 0.00 1 50,000 2,050,000  National for Tourist Investm HNTI 10.400 10.400 10.400 10.400 10.000 10.400 10.000 40.00 2 600,000 6,240,000  Total Of Hotels Sector 82 16,945,198 196,923,809  Agriculture Sector  Al-Ahlyia agricultural production AAHP 1.020 1.020 1.020 1.020 1.030 1.020 1.030 -0.97 1 15,000 15,300  Babil Animal & vegetable Pro ABAP 4.550 4.550 4.550 4.550 3.960 4.550 3.960 14.90 2 10,000 45,500  raqi Products Marketing Me AIPM 6.100 6.100 6.000 6.010 6.000 6.000 6.000 0.00 10 1,221,220 7,334,320  raqi for Seed Production AISP 8.900 8.910 8.840 8.860 8.900 8.900 8.900 0.00 80 10,620,000 94,112,525  Total Of Agriculture Sector 93 11,866,220 101,507,645	Baghdad Hotel	HBAG	13.000	13.000	12.500	12.510	13.000	12.500	13.000	-3.85	4	7,985,000	99,925,000
Shtar Hotel HISH 10.600 10.750 10.580 10.660 10.600 10.580 10.620 -0.38 74 8,308,906 88,578,317  Al-Mansour Hotel HMAN 41.000 41.000 41.000 41.000 41.000 41.000 41.000 0.00 1 50,000 2,050,000  National for Tourist Investm HNTI 10.400 10.400 10.400 10.400 10.400 10.000 10.400 10.000 4.00 2 600,000 6,240,000  Total Of Hotels Sector 82 16,945,198 196,923,809  Agriculture Sector  Al-Ahlyia agricultural product AAHP 1.020 1.020 1.020 1.020 1.030 1.020 1.030 -0.97 1 15,000 15,300  Babil Animal & vegetable Pro ABAP 4.550 4.550 4.550 4.550 3.960 4.550 3.960 14.90 2 10,000 45,500  raqi Products Marketing Me AIPM 6.100 6.100 6.000 6.010 6.000 6.000 6.000 0.00 10 1,221,220 7,334,320  raqi for Seed Production AISP 8.900 8.910 8.840 8.860 8.900 8.900 8.900 0.00 80 10,620,000 94,112,525  Total Of Agriculture Sector 93 11,866,220 101,507,645	Babylon Hotel	<b>HBAY</b>	101.000	101.000	101.000	101.000	102.000	101.000		0.00	1	1,292	
Al-Mansour Hotel HMAN 41.000 41.000 41.000 41.000 41.000 41.000 41.000 0.00 1 50,000 2,050,000 Astional for Tourist Investm HNTI 10.400 10.400 10.400 10.400 10.400 10.000 10.400 10.000 2 600,000 6,240,000 Total Of Hotels Sector 82 16,945,198 196,923,809  Al-Ahlyia agricultural production AlSP 8.900 8.910 8.840 8.860 8.900 8.900 8.900 0.00 80 10,620,000 94,112,525 Total Of Agriculture Sector 93 11,866,220 101,507,645	Ishtar Hotel	HISH	10.600	10.750	10.580	10.660	10.600	10.580	10.620	-0.38	74	8,308,906	
National for Tourist Investm HNTI 10.400 10.400 10.400 10.400 10.000 10.400 10.000 4.00 2 600,000 6,240,000  Total Of Hotels Sector	Al-Mansour Hotel												
Al-Ahlyia agricultural product AAHP	<b>National for Tourist Investm</b>									4.00	2		
Agriculture Sector  Al-Ahlyia agricultural produc AAHP 1.020 1.020 1.020 1.020 1.030 1.020 1.030 1.020 1.030 1.020 1.030	Total Of Hotels Sector												
Al-Ahlyia agricultural product AAHP 1.020 1.020 1.020 1.020 1.030 1.020 1.030 -0.97 1 15,000 15,300 Al-Ahlyia agricultural product AAHP 1.020 1.020 1.020 1.030 1.020 1.030 -0.97 1 15,000 15,300 Al-Ahlyia agricultural product AAHP 1.020 1.020 1.020 1.030 1.020 1.030 -0.97 1 15,000 15,300 Al-Ahlyia agricultural product AAHP 1.020 1.020 1.020 1.030 1.020 1.030 -0.97 1 15,000 15,300 Al-Ahlyia agricultural product AAHP 1.020 1.020 1.020 1.030 1.020 1.030 -0.97 1 15,000 15,300 Al-Ahlyia agricultural product AAHP 1.020 1.020 1.030 1.020 1.030 -0.97 1 15,000 15,300 Al-Ahlyia agricultural product AAHP 1.020 1.020 1.030 1.020 1.030 -0.97 1 15,000 15,300 Al-Ahlyia agricultural product AAHP 1.020 1.020 1.030 1.020 1.030 -0.97 1 15,000 Al-Ahlyia agricultural product AAHP 1.020 1.020 1.020 1.030 1.020 1.030 -0.97 1 15,300 Al-Ahlyia agricultural product AAHP 1.020 1.						Ag	riculture S	Sector					. ,
Babil Animal&vegetable Pro ABAP     4.550     4.550     4.550     4.550     3.960     4.550     3.960     14.90     2     10,000     45,500       raqi Products Marketing Me AIPM     6.100     6.100     6.000     6.010     6.000     6.000     6.000     0.00     10     1,221,220     7,334,320       raqi for Seed Production     AISP     8.900     8.910     8.840     8.860     8.900     8.900     0.00     80     10,620,000     94,112,525       Total Of Agriculture Sector     93     11,866,220     101,507,645	Al-Ahlyia agricultural produc	AAHP	1.020	1.020	1.020				1.030	-0.97	1	15,000	15,300
raqi Products Marketing Me AIPM 6.100 6.100 6.000 6.010 6.000 6.000 6.000 0.00 10 1,221,220 7,334,320 raqi for Seed Production AISP 8.900 8.910 8.840 8.860 8.900 8.900 8.900 0.00 80 10,620,000 94,112,525 total Of Agriculture Sector 93 11,866,220 101,507,645													
ragi for Seed Production AISP 8.900 8.910 8.840 8.860 8.900 8.900 0.00 80 10,620,000 94,112,525 Total Of Agriculture Sector 93 11,866,220 101,507,645													
Total Of Agriculture Sector 93 11,866,220 101,507,645	Iraqi for Seed Production												, ,
	Total Of Regular												

## Second Platform Market Bulletin No (205)

Company Name	Code	opening Price	highest price	lowest price	Average price	Prev Average price	Closing Price	prev closing price	change (%)	No.of Trades	Traded Volume	Traded Value
AL- Mashreq al-Arabi Islamio	BAMS	0.940	0.940	0.940	0.940	-	0.940	-	-	2	1,400,000,000	1,316,000,000
Al Attaa Islamic Bank	BLAD	0.130	0.130	0.120	0.120	0.120	0.120	0.120	0.00	2	15,005,000	1,800,650
Credit Bank	BROI	0.830	0.830	0.820	0.830	0.830	0.830	0.830	0.00	109	401,181,508	332,980,502
<b>Total Of Banks Sector</b>										113	1,816,186,508	1,650,781,152
	Insurance Sector											
Al -Hamraa Insurance	NHAM	0.760	0.760	0.760	0.760	0.760	0.760	0.760	0.00	1	347,133	263,821
<b>Total Of Insurance Sector</b>										1	347,133	263,821
Industry Sector												
Fallujah for construction Ma	IFCM	3.400	3.400	3.400	3.400	3.410	3.400	3.400	0.00	15	7,900,000	26,860,000
<b>National Furniture Industries</b>	IHFI	1.450	1.450	1.450	1.450	1.420	1.450	1.450	0.00	6	382,910	555,220
<b>Total Of Industry Sector</b>									•	21	8,282,910	27,415,220
Total of Non Regular										135	1,824,816,551	1,678,460,192

## **Undisclosed Platform Companies Bulletin (206)**

Challetoca Flatform Companies Sanctin (200)												
Company Name	Code	opening Price	highest price	lowest price	Average price	Prev Average price	Closing Price	prev closing price	change (%)	No.of Trades	Traded Volume	Traded Value
United Bank	BUND	0.060	0.060	0.060	0.060	0.060	0.060	0.060	0.00	4	25,919,483	1,555,169
<b>Total Of Banks Sector</b>										4	25,919,483	1,555,169
	Industry Sector											
<b>Electronic Industries</b>	IELI	1.760	1.770	1.760	1.770	1.690	1.770	1.690	4.73	22	11,028,525	19,517,889
Al-Hilal Industries	IHLI	2.000	2.000	2.000	2.000	2.040	2.000	2.000	0.00	7	1,478,429	2,956,858
<b>Modern Construction Mater</b>	IMCM	0.520	0.520	0.520	0.520	0.500	0.520	0.500	4.00	1	972,777	505,844
National Chemical &Plastic I	INCP	2.230	2.340	2.230	2.300	2.230	2.340	2.230	4.93	8	1,075,938	2,473,695
The Light Industries	ITLI	1.440	1.440	1.440	1.440	1.380	1.440	1.380	4.35	17	12,250,000	17,640,000
<b>Total Of Industry Sector</b>											26,805,669	43,094,286
Hotels Sector												
Palestine Hotel	HPAL	24.500	24.500	23.990	24.050	24.010	24.000	24.250	-1.03	7	419,000	10,078,260
<b>Total Of Hotels Sector</b>			•		•		•	•	•	7	419,000	10,078,260
Total of Undisclosed										66	53,144,152	54,727,715
<b>Grand Total</b>										822	2,237,818,259	2,675,641,128

Iraq Stock Exchange not trading companies of Thursday 7/11/2024						
Company Names	Code	Previous Average Price	Closing Price			
Banking Sector						
Asia Al Iraq Islamic Bank	BAIB	0.900	0.900			
Cihan Islamic Bank	BCIH	2.030	2.030			
Elaf Islamic Bank	BELF	0.460	0.460			
Sumer Commerical Bank	BSUC	0.090	0.090			
Union Bank of Iraq	BUOI	0.200	0.200			
Telecomn	nunication Sect	or				
Al-Khatem Telecoms	TZNI	2.370	2.370			
Insu	ance Sector					
Dar Al-Salam for Insurance	NDSA	0.730	0.730			
Serv	vices Sector					
Rehab Karbala company	HKAR	0.510	0.500			
Indu	stry Sector					
Metallic Industries and Bicycles	IMIB	2.500	2.500			
Iraqi For Tufted Carpets	IITC	16.700	16.700			
Iraqi Engineering Works	IIEW	8.900	9.000			
Al -Khazer Road for Construction Materials	IKHC	2.500	2.500			
Но	tels Sector					
Al-Sadeer Hotel	HSAD	27.000	27.000			
Tourist Village of Mosul dam	HTVM	8.500	8.500			
Agriculture Sector						
Middle East for Production- Fish	AMEF	7.500	7.500			
Iraqi Agricultural Products	AIRP	19.000	19.000			
Company Names	Code	Previous Average Price	Closing Price			
Ban	king Sector					
Trans Iraq Bank for Investment	BTRI	0.490	0.490			
Al Anssari Islamic Bank	BANS	1.000	1.000			
Arab Islamic Bank	BAAI	1.000	1.000			
Ameen al-Iraq Bank For islamic bank	BAME	1.000	1.000			
World Islamic Bank	BWOR	1.000	1.000			
International Development Bank	BIDB	1.000	1.000			
Al-Qurtas Islamic Bank	BQUR	1.000	1.000			
Al- Qabidh Islamic Bank	BQAB	0.240	0.240			
Region Trade Bank	BRTB	1.000	1.000			
Iraq Noor Islamic Bank	BINI	0.450	0.450			
Al Janoob Islamic Bank Investment	BJAB	0.940	0.920			
Erbil Bank	BERI	0.110	0.110			
International Islamic Bank	BINT	0.250	0.250			
Al Mustashar Bank	BMUI	1.000	1.000			
	L	ı				

Code	Previous Average Price	Closing Price
ance Sector		
NAHF	0.800	0.800
ces Sector	-	
SIBD	1.000	1.000
SAEI	2.750	2.750
ment Sector		
VAMF	1.000	1.000
VWIF	0.320	0.330
stry Sector		
IBPM	3.000	3.000
IMCI	100.000	100.000
els Sector		
HASH	25.000	25.000
lture Sector		
AREB	_	-
Code	Previous Average Price	Closing Price
ices Sector		
SIGT	0.920	0.920
SBAG	0.550	0.550
ment Sector		
VBAT	0.390	0.390
lture Sector		
AMAP	0.480	0.480
	ance Sector NAHF ces Sector SIBD SAEI ment Sector VAMF VWIF ctry Sector IBPM IMCI els Sector HASH Iture Sector AREB  Code  ces Sector SIGT SBAG ment Sector VBAT	NAHF

## Iraq Stock Exchange Non Iraqis' Bulletin Thursday Nov 7 2024 Regular Market



Non Iraqi Trading of Regular Market (Buy)

Company Names	Code	No.of trades	Traded Shares	Trading Volume	
		Banks Sector			
Bank Of Baghdad	BBOB	4	1,000,000	4,284,000	
Iraqi Middle East Investment Bank	BIME	1	540,000	43,200	
Al-Mansour Bank	BMNS	5	9,189,583	17,460,208	
Total Bank sector		10	10,729,583	21,787,408	
Telecommunication Sector					
Asia cell	TASC	8	4,962,016	59,047,990	
Total Telecommunication sector	•	8	4,962,016	59,047,990	
Grand Total		18	15,691,599	80,835,398	

## Non Iraqi Trading of Regular Market (Sell)

Company Names	Code	No.of trades	Traded Shares	Trading Volume	
	<u>.</u>	Banks Sector			
Bank Of Baghdad	BBOB	9	5,000,000	21,240,000	
Al-Mansour Bank	BMNS	3	579,079	1,106,041	
Total Bank sector		12	5,579,079	22,346,041	
Industry Sector					
Baghdad Soft Drinks	IBSD	8	4,000,000	16,520,000	
Total Industry sector		8	4,000,000	16,520,000	
Grand Total		20	9,579,079	38,866,041	

# **Iraq Stock Exchange**





# **OTC Platform Trading Bulletin**

Company Name	Code	highest price	lowest price	Average price	No.of Trades	Traded Volume	Traded Value
	Banks Sector						
Al-Warka Bank	BWAI	0.350	0.340	0.340	26	152,977,842	52,612,234
Total Of Banks Sector				_	26	152,977,842	52,612,234
Total					26	152,977,842	52,612,234

# **Not Trading OTC Companies**

Company Name	Code	Previous Average price
Karmal Brokerage	FKSX	8.000
Rabee Securities	FRSE	10.000
Al-Sanam Islamic Bank	BSAN	

# Iraq Stock Exchange Thursday 7/11/2024



# **Not Trading Bonds Bulletin**

Bond type	Publish type	Code	last trading price	immortilize date
Banaa Bonds / million ID	First	CB10	1030000	12/10/2025
Banaa Bonds / million ID	second	CB20	964981	19/12/2025
Amara Bonds /500 thousand	First	CB25	_	10/09/2025
Amara Bonds /Million ID	First	CB30	984000	10/09/2027
Amara Bonds /500 thousand	Second	CB35	_	_
Amara Bonds /Million ID	Second	CB40	_	_
Amara Bonds /500 thousand	Third	CB45	_	_
Amara Bonds /Million ID	Third	CB50	_	_

## **Iraq Stock Exchange Suspended Companies**

Al-Rajih Islamic Bank (BRAJ)	19/09/2021	The trading suspended for not produce the Annual disclosure for 2020 at closing price (1.000) ID.
North Bank (BNOR)	31/10/2022	The trading suspended by ISC decision at closing price (0.070) ID.
Zain Al-Iraq Islamic Bank	11/08/2024	The trading suspended by ISC decision at closing price (0.340) ID. Because the bank under guardianship
Bain Al-Nahrain Financial Investment(VMES)	26/08/2024	The trading suspended by ISC decision at closing price (0.900) ID.
Al-Zawraa for Finanical Investment(VZAF)	26/08/2024	The trading suspended by ISC decision at closing price (0.180) ID.
Alkhair for financial Investment(VKHF)	26/08/2024	The trading suspended by ISC decision at closing price (0.220) ID.
Babylon Bank (BBAY)	25/09/2024	The trading suspended by ISC decision at closing price (0.060) ID.

•	nge News of listed companies Thursday 7/11/2024
Companies News	
Ready Made Clothes (IRMC)	General Assembly Meeting will be hold on Thursday 31/10/2024 at the Iraqi Islamic Bank hal to discuss financial statement of 2023 , cash dividednd . Trading has been suspend on Monday 28/11/2024 .
National Chemical &Plastic (INCP)	General Assembly Meeting will be hold on Sunday 3/11/2024 at the company to elect 4 new members of Administration council . Trading has been suspend on Tuesday 29/10/2024 .
Trust International Islamic Bank(BTRU)	General Assembly Meeting will be hold onTuesday 5/11/2024 at the company to discuss financial statement of 2023, discuss the deficit, elect 7 new members of Administration coun. Trading has been suspend on Thursday 31/10/2024.
Bain Al-Nahrain Financial Investment(VMES)	General Assembly Meeting will be hold on Thursday 7/11/2024 at the company to discuss financial statement of 2022, 2023, treat the deficit discuss the central Bank letter withdrever the permission and take the suitable decision. The company suspended by ISC decision from 26/8/2024.
National Islamic Bank(BNAI)	General Assembly Meeting will be hold on Satruday 9/11/2024 at the company to elect 7 new members of Administration council . Trading has been suspend on Tuesday 5/11/2024 .
Al-Taif Islamic Bank (BTIB)	General Assembly Meeting will be hold on Tuesday 12/11/2024 at the company to discuss increasing in bank capital from (250) billion to (300) billion according to subscription. Tradir has been suspend on Thursday 7/11/2024.
Cihan Islamic Bank (BCIH)	General Assembly Meeting will be hold on Friday 15/11/2024 at the Company to discuss financial statement of 2023, increasing in company capital according to first& second/55 fro (355) billion to (400) billion, cash dividend. Trading has been suspend on Tuesday 12/12/2020
Ibdaa Al-Sharq Al-Awsat (SIBD)	General Assembly Meeting will be hold on Wednesday 20/11/2024 at the Iraqi Middle East Bank to discuss financial statement of 2023, cash dividednd. Trading has been suspend on Tuesday 17/11/2024.
Al-Nukhba for construction(SNUC)	General Assembly Meeting will be hold on Sunday 24/11/2024 at the oil cultural center to discuss financial statement of 2023 , discuss the surplus and immortilize the deficit (139.952.933) , elect new board of Administration . Trading has been suspend on Tuesday 17/11/2024 .
Al-Ahlyia agricultural production (AAHP)	General Assembly Meeting will be hold on Monday 25/11/2024 at the company to discuss financial statement of 2024, discuss the deficit . Trading has been suspend on Monday 18/11/2024 .
Asia Al Iraq Islamic Bank (BAIB)	General Assembly Meeting will be hold on Tuesday 26/11/2024 at the company to discuss financial statement of 2023, cash dividend . Trading has been suspend on Tuesday 19/11/2024 .
Electronic Industries (IELI)	General Assembly Meeting will be hold on Thursday 28/11/2024 at the oil cultural center to discuss financial statement of 2017,2018,2019, treat the deficit ,elect 4 new members of Administration council . Trading has been suspend on Monday 25/11/2024 .
Al-Mansour Pharmaceuticals (IMAP)	General Assembly Meeting will be hold on Monday 2/12/2024 at the Company to discuss financial statement of 2023, increasing in company capital from (16) billion to (20) billion according to subscription. Trading has been suspend on Wednesday 27/11/2024.
Kharkh Tour Amuzement City (SKTA)	General Assembly Meeting will be hold on Sunday 8/12/2024 at the Company to discuss financial statement of 2023, increasing in company capital according to fourth /55, cash dividend. Trading has been suspend on Tuesday 3/12/2024.
Modern chemical industries(IMCI)	General Assembly Meeting will be hold on Sunday 15/12/2024 at the National Islamic Bank Hall to discuss financial statement of 2023, discuss theloses . Trading has been suspend of Monday 9/12/2024.
out of trading	
Iraqi Land Transport (SILT)	General Assembly Meeting will be hold on Wednesday 6/3/2024 at the Trade Ministry VIP F to resign the current board of Administration and elect new five board of Administration .Trading has been suspend on Sunday 3/3/2024.
Agricultural Products Meat (AIPM)	General Assembly Meeting will be hold on Monday 21/10/2024 at the Iraqi Economic Community hall to elect new four board of Administration . Trading has been suspend on Wednesday 9/10/2024 .
Ameen Al Iraq Islamic Bank (BAME)	General Assembly Meeting will be hold on Tuesday $15/10/2024$ at the companyl to discuss financial statement of $2023$ , cash dividend, increasing in company capital according to subscription. Trading has been suspend on Thursday $10/10/2024$ .
Arabiya Islamic Bank (BAAI)	General Assembly Meeting will be hold on Satruday 19/10/2024 at the Erbil, Erbil Internation Hotel to discuss financial statement of 2023, discuss the deficit. Trading has been suspend on Tuesday 15/10/2024.
Rehab Karbala (HKAR)	General Assembly Meeting will be hold on Sunday 20/10/2024 at the AlAtta Islamic Bank hal to discuss financial statement of 2023, treat the deficit. Trading has been suspend on Tuesday 15/10/2024.

Iraqi Marketing Date (IIDP)	General Assembly Meeting will be hold on Satruday 27/10/2024 at the company to discuss financial statement of 202,2021,2022, treat the deficit, elect 5 new members of Administration council . Trading has been suspend on Tuesday 22/10/2024 .
IMamoura Realestate Investment (SMRI)	General Assembly Meeting will be hold on Sunday 27/10/2024 at the Bloom Hotel to elect 7 new members of Administration council . Trading has been suspend on Tuesday 22/10/2024 .